Precision 7780

Technical Guidebook



Notes, cautions, and warnings

(i) NOTE: A NOTE indicates important information that helps you make better use of your product.

CAUTION: A CAUTION indicates either potential damage to hardware or loss of data and tells you how to avoid the problem.

MARNING: A WARNING indicates a potential for property damage, personal injury, or death.

© 2023 Dell Inc. or its subsidiaries. All rights reserved. Dell Technologies, Dell, and other trademarks are trademarks of Dell Inc. or its subsidiaries. Other trademarks may be trademarks of their respective owners.

Contents

Chapter 1: Views of Precision 7780	5
Right	5
Left	6
Тор	7
Display	8
Bottom	9
Service Tag	9
Battery charge and status light	10
Chapter 2: Specifications of Precision 7780	11
Dimensions and weight	11
Processor	11
Chipset	12
Operating system	12
Memory	12
External ports	13
Internal slots	14
Ethernet	14
Wireless module	14
WWAN module	15
Audio	16
Storage	16
RAID (Redundant Array of Independent Disks)	16
Media-card reader	17
Keyboard	
Camera	18
Touchpad	19
Power adapter	19
Battery	20
Display	21
Fingerprint reader	22
Sensor	22
GPU—Integrated	23
Multiple display support matrix	23
GPU—Discrete	23
Multiple display support matrix	23
Hardware security	24
Smart-card reader	25
Contactless smart-card reader	25
Contacted smart-card reader	26
Operating and storage environment	27
Chapter 3: Engineering specifications	28
Ethernet	

Intel Ethernet Connection i219-LM	28
Wireless module	29
Intel AX211, 2x2 MIMO, 2400 Mbps, 2.4/5/6 GHz, Wi-Fi 6E (WiFi 802.11ax), Bluetooth 5.3	29
WWAN module	30
Qualcomm Snapdragon X55 Global 5G Modem	30
GPU—Integrated	31
Intel UHD Graphics	31
GPU—Discrete	31
NVIDIA RTX A1000 laptop, 6 GB, GDDR6	31
NVIDIA RTX 2000 ADA Generation laptop, 8 GB, GDDR6	32
NVIDIA RTX 3500 ADA Generation laptop, 12 GB, GDDR6	32
NVIDIA RTX 4000 ADA Generation laptop, 12 GB, GDDR6	33
NVIDIA RTX 5000 ADA Generation laptop, 16 GB, GDDR6	33
NVIDIA GeForce RTX 4090 laptop	34
Video port and resolution matrix	35
Storage	35
M.2 2230, 256 GB, PCIe NVMe Gen4 x4, Class 35 SSD	35
M.2 2280, 512 GB, PCle NVMe Gen4 x4, Class 40 SSD	36
M.2 2280, 1 TB, PCIe NVMe Gen4 x4, Class 40 SSD	36
M.2 2280, 2 TB, PCIe NVMe Gen4 x4, Class 40 SSD	37
M.2 2280, 4 TB, PCle NVMe Gen4 x4, Class 40 SSD	37
M.2 2280, 512 GB, PCle NVMe Gen4 x4, Opal Self-Encrypting Class 40 Solid-State Drive	38
M.2 2280, 1 TB, PCle NVMe Gen4 x4, Class 40 SSD, self-encrypting drive	39
Media-card reader	39
Power adapter	40
Accessories	41
Security	41
Software security	41
Fingerprint reader	42
Dell ControlVault 3.0	42
Trusted Platform Module	43
System management features	43
Dell Client Command Suite for In-Band systems management	43
Out of Band Systems Management	44
hapter 4: Color, material, and finish	45
hapter 5: Keyboard shortcuts of Precision 7780	47
hanter 6: Gatting holp and contacting Doll	40

Views of Precision 7780

Right



1. SD-card slot

Reads from and writes to the SD card. The computer supports the following card types:

- Secure Digital (SD)
- Secure Digital High Capacity (SDHC)
- Secure Digital Extended Capacity (SDXC)

2. Universal audio jack

Connect headphones or a headset (headphone and microphone combo).

3. USB 3.2 Gen 2 Type-C port with DisplayPort alt mode

Connect devices such as external storage devices, printers, and external displays. Provides data transfer rate of up to 10 Gbps.

Supports DisplayPort 1.4 and also enables you to connect an external display using a display adapter.

NOTE: A USB Type-C to DisplayPort adapter (sold separately) is required to connect a DisplayPort device.

4. USB 3.2 Gen 1 port with PowerShare

Connect devices such as external storage devices and printers.

Provides data transfer speeds up to 5 Gbps. PowerShare enables you to charge your USB devices even when your computer is turned off.

- NOTE: If your computer is turned off or in hibernate state, you must connect the power adapter to charge your devices using the PowerShare port. You must enable this feature in the BIOS setup program.
- NOTE: Certain USB devices may not charge when the computer is turned off or in sleep state. In such cases, turn on the computer to charge the device.

5. Security-cable slot (wedge-shaped)

Connect a security cable to prevent unauthorized movement of your computer.

Left



1. Power-adapter port - 7.4 mm

Connect a power adapter to provide power to your computer and charge the battery.

2. Network port

Connect an Ethernet (RJ45) cable from a router or a broadband modem for network or Internet access, with a transfer rate of 10/100/1000 Mbps.

3. HDMI 2.0a port (integrated graphics)/HDMI 2.1 port (discrete graphics)

Connect to a TV, external display or another HDMI-in enabled device. Provides video and audio output.

4. USB 3.2 Gen 1 port

Connect devices such as external storage devices and printers. Provides data transfer speeds up to 5 Gbps.

5. Thunderbolt 4 ports with USB Type-C

Supports USB4, DisplayPort 1.4, Thunderbolt 4 and also enables you to connect to an external display using a display adapter. Provides data transfer rates of up to 40 Gbps for USB4 and Thunderbolt 4.

- NOTE: You can connect a Dell Docking Station to the Thunderbolt 4 ports. For more information, search in the Knowledge Base Resource at www.dell.com/support.
- (i) NOTE: A USB Type-C to DisplayPort adapter (sold separately) is required to connect a DisplayPort device.
- NOTE: USB4 is backward compatible with USB 3.2, USB 2.0, and Thunderbolt 3.
- i NOTE: Thunderbolt 4 supports two 4K displays or one 8K display.

6. Smart card reader

Top



1. Power button with optional finger print reader

Press to turn on the computer if it is turned off, in sleep state, or in hibernate state.

Press to put the computer in sleep state if it is turned on.

Press and hold for four seconds to force shut-down the computer.

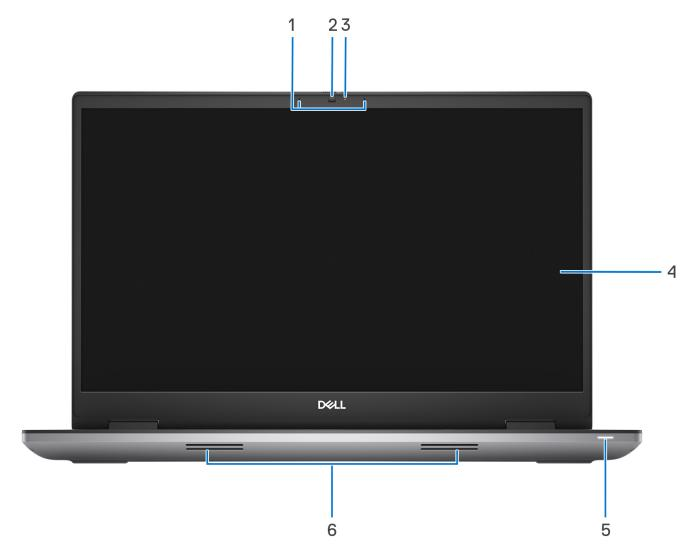
Press and hold for 25 seconds to force Real Time Clock (RTC) battery reset.

2. Keyboard

3. Precision touchpad

Move your finger on the touchpad to move the mouse pointer. Tap to left-click and two fingers tap to right-click.

Display



1. Microphones

Provides digital sound input for audio recording, voice calls, and so on.

2. RGB-infrared camera

This combined camera supports both infrared Windows Hello facial recognition and standard RGB imaging for photos and videos.

3. Camera-status light

Turns on when the camera is in use.

4. LCD panel

Provides visual output to the user.

5. Power-status light/Diagnostic-status light


Indicates the power state of the computer.

White light—Power adapter is connected and the battery is charging.

6. Speakers

Provide audio output.

Bottom



1. Base cover

2. Air vents

Air is blown out by the internal fans through the air vents.

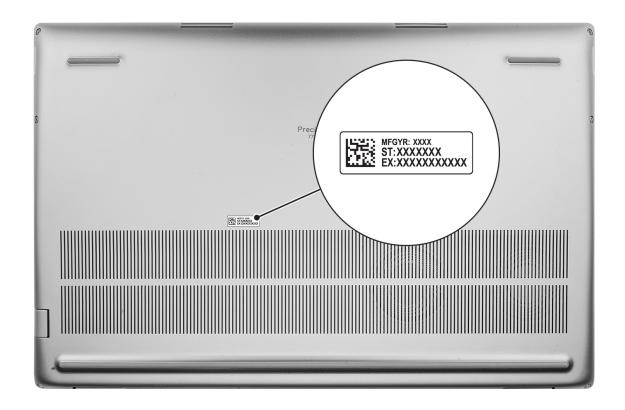
NOTE: To prevent the computer from overheating, ensure that the air vents are not blocked when the computer is running.

3. Service Tag and regulatory labels

The Service Tag is a unique alphanumeric identifier that enables Dell service technicians to identify the hardware components in your computer and access warranty information. The regulatory label contains regulatory information of your computer.

Service Tag

The service tag is a unique alphanumeric identifier that allows Dell service technicians to identify the hardware components in your computer and access warranty information.



Battery charge and status light

The following table lists the battery charge and status light behavior of your Precision 7780.

Table 1. Battery charge and status light behavior

Power Source	LED Behavior	System Power State	Battery Charge Level
AC Adapter	Off	S0 - S5	Fully Charged
AC Adapter	Solid White	S0 - S5	< Fully Charged
Battery	Off	S4 - S5	11-100%
Battery	Solid Amber (590+/-3 nm)	S0 - S5	< 10%

- S0 (ON) System is turned on.
- S4 (Hibernate) The system consumes the least power compared to all other sleep states. The system is almost at an OFF state, expect for a trickle power. The context data is written to hard drive.
- S5 (OFF) The system is in a shutdown state.

Specifications of Precision 7780

Dimensions and weight

The following table lists the height, width, depth, and weight of your Precision 7780.

Table 2. Dimensions and weight

Description	Values
Height:	
Front height	1.03 in. (25.95 mm)
Rear height	1.06 in. (26.70 mm)
Width	15.67 in. (398.00 mm)
Depth	10.44 in. (265.02 mm)
Weight i NOTE: The weight of your computer depends on the configuration ordered and manufacturing variability.	6.66 lb (3.02 kg)

Processor

The following table lists the details of the processors supported by your Precision 7780.

Table 3. Processor

Description	Option one	Option two	Option three
Processor type	13 th Generation Intel Core i5-13600HX	13 th Generation Intel Core i7-13850HX	13 th Generation Intel Core i9-13950HX
Processor wattage	55 W	55 W	55 W
Processor core count	14 cores (6 P cores and 8 E cores)	20 cores (8 P cores and 12 E cores)	24 cores (8 P cores and 16 E cores)
Processor thread count	20	28	32
Processor speed	P cores 2.60 GHz to 4.80 GHz, E cores 1.90 GHz to 3.60 GHz	P cores 2.20 GHz to 5.30 GHz, E cores 1.50 GHz to 3.80 GHz	P cores 2.20 GHz to 5.50 GHz, E cores 1.60 GHz to 4.00 GHz
Processor cache	24 MB	30 MB	36 MB
Integrated graphics	Intel UHD Graphics	Intel UHD Graphics	Intel UHD Graphics

Chipset

The following table lists the details of the chipset supported by your Precision 7780.

Table 4. Chipset

Description	Values
Chipset	Intel PCH-LP
Processor	Intel 13 th Generation Intel Core i5/i7/i9
DRAM bus width	64-bit
Flash EPROM	64 MB
PCIe bus	Up to Gen4

Operating system

Your Precision 7780 supports the following operating systems:

- Windows 11 Pro, 64-bit with DGR
- Windows 11 Pro National Education, 64-bit
- Windows 11 Home, 64-bit
- Windows 10 Home, 64-bit (factory installed downgrade with a Windows 11 Professional License)
- Windows 10 Pro, 64-bit (factory installed downgrade with a Windows 11 Professional License)
- Windows 10 Enterprise, 64-bit (factory installed downgrade with a Windows 11 Professional License)
- Windows 10 Pro Education, 64-bit (factory installed downgrade with a Windows 11 Professional License)
- Windows 10 Pro China, 64-bit (factory installed downgrade with a Windows 11 Professional License)
- RedHat Enterprise Linux 9.2
- Ubuntu 22.04 LTS, 64-bit

Memory

The following table lists the memory specifications of your Precision 7780.

Table 5. Memory specifications

Description	Values
Memory slots	CAMM interface SODIMM NOTE: The SODIMM slots are not on the system board. They are on a SODIMM interface board. This is an optional item and not a standard feature of the system board.
Memory type	DDR5
Memory speed	3600 MHz4800 MHz5200/5600 MHz
Maximum memory configuration	128 GB - CAMM module 64 GB - SODIMM
Minimum memory configuration	16 GB - CAMM module

Table 5. Memory specifications (continued)

Description	Values	
	8 GB - SODIMM	
Memory size per slot	8 GB, 16 GB, 32 GB, 64 GB, 128 GB	
Memory configurations supported	 16 GB, 1 x 16 GB, DDR5, 4800 MHz, non-ECC, CAMM module 32 GB, 1 x 32 GB, DDR5, 4800 MHz for 13th Generation Intel Core i5 processors, 5600 MHz for 13th Generation Intel Core i7/i9 processors, non-ECC, CAMM module 64 GB, 1 x 64 GB, DDR5, 4800 MHz for 13th Generation Intel Core i5 processors, 5200 MHz for 13th Generation Intel Core i7/i9 processors, non-ECC, CAMM module 128 GB, 1 x 128 GB, DDR5, 3600 MHz, non-ECC, CAMM module 8 GB, 1 x 8 GB, DDR5, 4800 MHz for 13th Generation Intel Core i5 processors, 5600 MHz for 13th Generation Intel Core i7/i9 processors, non-ECC, SODIMM 16 GB, 1 x 16 GB, DDR5, 4800 MHz for 13th Generation Intel Core i7/i9 processors, 5600 MHz for 13th Generation Intel Core i7/i9 processors, non-ECC, SODIMM 32 GB, 2 x 16 GB, DDR5, 4800 MHz for 13th Generation Intel Core i7/i9 processors, 5600 MHz for 13th Generation Intel Core i7/i9 processors, non-ECC, SODIMM, dual-channel 64 GB, 2 x 32 GB, DDR5, 4800 MHz for 13th Generation Intel Core i7/i9 processors, 5200 MHz for 13th Generation Intel Core i7/i9 processors, 5200 MHz for 13th Generation Intel Core i7/i9 processors, 5600 MHz for 13th Generation Intel Core i7/i9 processors, ECC, SODIMM 32 GB, 1 x 32 GB, DDR5, 4800 MHz for 13th Generation Intel Core i7/i9 processors, ECC, SODIMM 32 GB, 1 x 32 GB, DDR5, 4800 MHz for 13th Generation Intel Core i7/i9 processors, ECC, SODIMM 32 GB, 1 x 32 GB, DDR5, 4800 MHz for 13th Generation Intel Core i7/i9 processors, ECC, SODIMM 64 GB, 2 x 32 GB, DDR5, 4800 MHz for 13th Generation Intel Core i7/i9 processors, ECC, SODIMM 64 GB, 2 x 32 GB, DDR5, 4800 MHz for 13th Generation Intel Core i7/i9 processors, ECC, SODIMM 64 GB, 2 x 32 GB, DDR5, 4800 MHz for 13th Generation Intel Core i7/i9 processors, ECC, SODIMM, dual-channel 	

External ports

The following table lists the external ports of your Precision 7780.

Table 6. External ports

Description	Values
Network port	One RJ45 Ethernet port
USB ports	 Two Thunderbolt 4 ports (USB Type-C) One USB 3.2 Gen 2 Type-C port with DisplayPort alt mode One USB 3.2 Gen 1 port with PowerShare One USB 3.2 Gen 1 port
Audio port	One universal audio jack
Video port	Two Thunderbolt 4 ports (USB Type-C)

Table 6. External ports (continued)

Description	Values
	One HDMI 2.0a port (UMA)One HDMI 2.1 port (DGPU)
Media-card reader	One SD-card slot
Power-adapter port	180 W AC adapter, 7.40 mm barrel240 W AC adapter, 7.40 mm barrel
Security-cable slot	One wedge-shaped security slot

Internal slots

The following table lists the internal slots of your Precision 7780.

Table 7. Internal slots

Description	Values
M.2	 One WWAN One WLAN Four M.2 solid state drive NOTE: To learn more about the features of different types of M.2 cards, search in the Knowledge Base Resource at www.dell.com/support.

Ethernet

The following table lists the wired Ethernet Local Area Network (LAN) specifications of your Precision 7780.

Table 8. Ethernet specifications

Description	Values
Model number	Intel i219LM
Transfer rate	10/100/1000 Mbps

Wireless module

The following table lists the Wireless Local Area Network (WLAN) module that is supported on your Precision 7780.

Table 9. Wireless module specifications

Description	Values	
Model number	Intel AX211	
Transfer rate	Up to 2400 Mbps	
Frequency bands supported	2.4 GHz/5 GHz/6 GHz i NOTE: The 6 GHz frequency is supported on computers that are installed with Windows 11 operating system only.	

Table 9. Wireless module specifications (continued)

Description	Values	
Wireless standards	 WiFi 802.11a/b/g Wi-Fi 4 (Wi-Fi 802.11n) Wi-Fi 5 (WiFi 802.11ac) Wi-Fi 6E (WiFi 802.11ax) NOTE: 160 MHz channel use, MU-MIMO, new 6 GHz band 	
Encryption	64-bit and 128-bit WEPAES-CCMPTKIP	
Bluetooth wireless card	NOTE: Computers that are shipped with Windows 11 support Bluetooth 5.3 and computers that are shipped with Windows 10 support Bluetooth 5.2. Computers that are installed with Ubuntu operating system do not support Bluetooth.	
	NOTE: The version of the Bluetooth wireless card may vary depending on the operating system that is installed on your computer.	

WWAN module

The following table lists the Wireless Wide Area Network (WWAN) module that is supported on your Precision 7780.

Table 10. WWAN module specifications

Description	Option one
Model number	DW5930e, Qualcomm Snapdragon SDX55 5G
Transfer rate	Up to 3 Gbps DL/250 Mbps UL (3GPP Release15 NR/LTE CAT20)
Frequency bands supported	 NR: (1, 2, 3, 5, 7, 8, 12, 20, 28, 38, 41, 66, 77, 78, 79) LTE: (1, 2, 3, 4, 5, 7, 8, 12, 13, 14, 17, 18, 19, 20, 25, 26, 28, 29, 30, 32, 34, 38, 39, 40, 41, 42, 46, 48, 66) HSPA+: (1, 2, 4, 5, 6, 8, 9, 19)
Wireless standards	 NR FR1(Sub6) FDD/TDD LTE FDD/TDD WCDMA/HSPA+ GPS/GLONASS/Beidou/Galileo
Encryption	Not supported
Global Navigation Satellite System (GNSS)	Supports GPS, and GLONASS

(i) NOTE: For instructions on how to find your computer's IMEI (International Mobile Station Equipment Identity) number, see the knowledge base article 000143678 at www.dell.com/support.

Audio

The following table lists the audio specifications of your Precision 7780.

Table 11. Audio specifications

Description		Values	
Audio controller		Realtek ALC3281	
Stereo conversion		Supported	
Internal audio interface		SoundWire	
External audio interfac	е	One universal audio jack	
Number of speakers		Two	
Internal-speaker amplifier		Integrated	
External volume contro	ls	Keyboard shortcut controls	
Speaker output:			
Average speaker output		2 W + 2 W	
Subwoofer output		Not supported	
Microphone		Dual digital-array microphones	

Storage

This section lists the storage options on your Precision 7780.

- M.2 2230 PCle NVMe Gen4 x4, Class 35 SSD
- M.2 2280 PCle NVMe Gen4 x4, Class 40 SSD
- M.2 2280 PCle NVMe Gen4 x4, Class 40 SED (Self-Encrypting Drive)

Table 12. Storage specifications

Storage type	Interface type	Capacity
M.2 2230 Class 35 SSD	PCle NVMe Gen4 x4	256 GB
M.2 2280 Class 40 SSD	PCle NVMe Gen4 x4	Up to 4 TB
M.2 2280 Class 40 SED (Self-Encrypting Drive)	PCIe NVMe Gen4 x4	Up to 1 TB

RAID (Redundant Array of Independent Disks)

For optimal performance when configuring drives as a RAID volume, Dell Technologies recommends drive models that are identical.

i NOTE: RAID is not supported on Intel Optane configurations.

RAID 0 (Striped, Performance) volumes benefit from higher performance when drives are matched because the data is split across multiple drives: any I/O operations with block sizes larger than the stripe size splits the I/O and become constrained by the slowest of the drives. For RAID 0 I/O operations where block sizes are smaller than the stripe size, whichever drive the I/O operation targets determine the performance, which increases variability and results in inconsistent latencies. This variability is

pronounced for write operations, and it can be problematic for applications that are latency sensitive. One such example of this is any application that performs thousands of random writes per second in small block sizes.

RAID 1 (Mirrored, Data Protection) volumes benefit from higher performance when drives are matched because the data is mirrored across multiple drives: all I/O operations must be performed identically to both drives, thus variations in drive performance when the models are different, results in the I/O operations completing only as fast as the slowest drive. While this does not suffer the variable latency issue in small random I/O operations as with RAID 0 across heterogeneous drives, the impact is nonetheless large because the higher performing drive becomes limited in all I/O types. One of the worst examples of constrained performance here is when using unbuffered I/O. To ensure that writes are fully committed to non-volatile regions of the RAID volume, unbuffered I/O bypasses cache (for example by using the Force Unit Access bit in the NVMe protocol) and the I/O operation will not complete until all the drives in the RAID volume have completed the request to commit the data. This kind of I/O operation completely negates any advantage of a higher performing drive in the volume.

RAID 5 as the most common and best "all-round" RAID level, RAID 5 stripes data blocks across all drives in an array (at least 3 to a maximum of 32), and also distributes parity data across all drives. In the event of a single drive failure, the system reads the parity data from the working drives to rebuild the data blocks that were lost. RAID 5 read performance is comparable to that of RAID 0, but there is a penalty for writes since the system must write both the data block and the parity data before the operation is complete. The RAID parity requires one drive capacity per RAID set, so usable capacity will always be one drive less than the total number of drives in the configuration. Not suited for applications requiring many small random data writes due to poor random data write performance.

RAID 10 (sometimes referred to as RAID 1+0) combines RAID 1 and RAID 0 to offer multiple sets of mirrors striped together. RAID 10 offers good performance with good data protection and no parity calculations. RAID 10 requires a minimum of four drives, and usable capacity is 50% of available drives. It should be noted, however, that RAID 10 can use more than four drives in multiples of two. Each mirror in RAID 10 is called a "leg" of the array. A RAID 10 array using, say, eight drives (four "legs," with four drives as capacity) will offer extreme performance in both spinning media and SSD environments as there are many more drives splitting the reads and writes into smaller chunks across each drive. Ideal for applications requiring many small random data writes due to superb random data write performance.

Care must be taken to match not only the drive vendor, capacity, and class, but also the specific model. Drives from the same vendor, with the same capacity, and even within the same class, can have different performance characteristics for certain types of I/O operations. Thus, matching by model ensures that the RAID volumes are consisted of a homogeneous array of drives that deliver all the benefits of a RAID volume without incurring the additional penalties when one or more drives in the volume are lower performing.

Precision 7780 supports RAID with more than one solid state drive configuration.

Media-card reader

The following table lists the media cards supported by your Precision 7780.

Table 13. Media-card reader specifications

Description	Values	
Media-card type	Micro SD card	
Media-cards supported	 Micro Secure Digital (SD) Micro Secure Digital High Capacity (SDHC) Micro Secure Digital Extended Capacity (SDXC) 	
i NOTE: The maximum capacity supported by the media-card reader varies depending on the standard of the media card		

Keyboard

The following table lists the keyboard specifications of your Precision 7780.

Table 14. Keyboard specifications

installed in your computer.

Description	Values
Keyboard type	Backlit keyboard

Table 14. Keyboard specifications (continued)

Description	Values	
Keyboard layout	QWERTY	
Number of keys	United States and Canada: 99 keysUnited Kingdom: 103 keysJapan: 106 keys	
Keyboard size	X=19.05 mm (0.75 in.) key pitch Y=18.05 mm (0.71 in.) key pitch	
Keyboard shortcuts	Some keys on your keyboard have two symbols on them. These keys can be used to type alternate characters or to perform secondary functions. To type the alternate character, press Shift and the desired key. To perform secondary functions, press Fn and the desired key. (i) NOTE: You can define the primary behavior of the function keys (F1–F12) changing Function Key Behavior in BIOS setup program.	

Camera

The following table lists the camera specifications of your Precision 7780.

Table 15. Camera specifications

Description		Values	
Number of cameras		One	
Camera type		There are two camera options: • FHD RGB • FHD IR	
Cam	era location	Front camera	
Cam	era sensor type	Proximity sensor technology	
Camera resolution:			
	Still image	0.92 megapixels	
	Video	1920 x 1080 (FHD) at 30 fps	
Infrared camera resolution:			
	Still image	0.30 megapixels	
	Video	1920 x 1080 (FHD) at 30 fps	
Diagonal viewing angle:			
	Camera	74.9 degrees	
	Infrared camera	70 degrees	

Touchpad

The following table lists the touchpad specifications of your Precision 7780.

Table 16. Touchpad specifications

Description	Values	
Touchpad resolution:		
Horizontal	>300 dpi	
Vertical	761	
Touchpad dimensions:		
Horizontal 115.00 mm (4.52 in.)		
Vertical	80.00 mm (3.14 in.)	
Touchpad gestures	For more information about touchpad gestures available on Windows, see the Microsoft knowledge base article at support.microsoft.com.	

Power adapter

The following table lists the power adapter specifications of your Precision 7780.

Table 17. Power adapter specifications

Description		Option one	Option two
Туре		180 W AC adapter	240 W AC adapter
Coni	nector dimensions:		
	External diameter	7.40 mm (0.29 in.)	7.40 mm
	Internal diameter	5.10 mm (0.20 in.)	5.10 mm
Pow	er-adapter dimensions:		
	Height	22 mm (0.8 in.)	22 mm (0.8 in.)
	Width	66 mm (2.6 in.)	66 mm (2.6 in.)
	Depth	130 mm (5.1 in.)	143 mm (5.6 in.)
Input voltage		100 VAC x 240 VAC	100 VAC x 240 VAC
Inpu	t frequency	50 Hz to 60 Hz	50 Hz to 60 Hz
Inpu	t current (maximum)	2.34 A	3.50 A
Output current (continuous)		9.23 A	12.30 A
Rated output voltage		19.50 VDC	19.50 VDC
Tem	perature range:		
	Operating	0°C to 40°C (32°F to 104°F)	0°C to 40°C (32°F to 104°F)

Table 17. Power adapter specifications (continued)

Desc	ription	Option one	Option two
	Storage	-40°C to 70°C (-40°F to 158°F)	-40°C to 70°C (-40°F to 158°F)

CAUTION: Operating and storage temperature ranges may differ among components, so operating or storing the device outside these ranges may impact the performance of specific components.

Battery

The following table lists the battery specifications of your Precision 7780.

Table 18. Battery specifications

Description		Option one	Option two	Option three	Option four
Battery type		6-cell, 83 Wh, Lithium- ion, ExpressCharge 2.0	6-cell, 93 WHr, Lithium- ion, ExpressCharge and ExpressChargeBoost	6-cell, 83 Wh, Lithium-ion, LCL, ExpressCharge	6-cell, 93 WHr, Lithium-ion, LCL, ExpressCharge
Battery voltage	Э	11.55 V (Nominal)	11.55 V (Nominal)	11.55 V (Nominal)	11.55 V (Nominal)
Battery weight (maximum)		0.383 kg (0.844 lb)	0.41 kg (0.90 lb)	0.383 kg (0.844 lb)	0.41 kg (0.90 lb)
Battery dimens	sions:				
	Height	10.75 mm (0.42 in.)	13.25 mm (0.52 in.)	10.75 mm (0.42 in.)	13.25 mm (0.52 in.)
	Width	296.75 mm (11.68 in.)	272.40 mm (10.72 in.)	296.75 mm (11.68 in.)	272.40 mm (10.72 in.)
	Depth	66.68 mm (2.62 in.)	66.68 mm (2.62 in.)	66.68 mm (2.62 in.)	66.68 mm (2.62 in.)
Temperature ra	ange:				
	Operatin g	0°C-50°C (32°F-122°F)	0°C-50°C (32°F-122°F)	0°C-50°C (32°F-122°F)	0°C-50°C (32°F-122°F)
	Storage	-20°C-60°C (-4°F-140°F)	-20°C-60°C (4°F-140°F)	-20°C-60°C (-4°F-140°F)	-20°C-60°C (-4°F-140°F)
Battery operati	ing time	Varies depending on operating conditions and can significantly reduce under certain power-intensive conditions.	Varies depending on operating conditions and can significantly reduce under certain power-intensive conditions.	Varies depending on operating conditions and can significantly reduce under certain power-intensive conditions.	Varies depending on operating conditions and can significantly reduce under certain power-intensive conditions.
Battery chargir (approximate) i NOTE: Conthe chargin duration, stend time, a using the DM Manager approximate for more in on the Dell Manager se	ntrol ag time, cart and and so on dell Power oplication. aformation Power	 ExpressCharge 2.0: From 0% up to 35% in as little as 20 minutes Express charge: 2 hrs Standard charge: 3 hrs 	 ExpressCharge Boost: From 0% up to 35% in as little as 20 minutes Express charge: 2 hrs Standard charge: 3 hrs 	 Express charge: 2 hrs Standard charge: 3 hrs 	 Express charge: 2 hrs Standard charge: 3 hrs

Table 18. Battery specifications (continued)

Description	Option one	Option two	Option three	Option four
and My Dell on www.dell.com.				
Coin-cell battery	Supported i NOTE: It is recommended that you use a Dell coin-cell battery for your computer. Dell does not provide warranty coverage for problems that are caused by using accessories, parts, or components that are not supplied by Dell.	Supported (i) NOTE: It is recommended that you use a Dell coincell battery for your computer. Dell does not provide warranty coverage for problems that are caused by using accessories, parts, or components that are not supplied by Dell.	Supported i NOTE: It is recommended that you use a Dell coin-cell battery for your computer. Dell does not provide warranty coverage for problems that are caused by using accessories, parts, or components that are not supplied by Dell.	Supported i NOTE: It is recommended that you use a Dell coin-cell battery for your computer. Dell does not provide warranty coverage for problems that are caused by using accessories, parts, or components that are not supplied by Dell.

CAUTION: Operating and storage temperature ranges may differ among components, so operating or storing the device outside these ranges may impact the performance of specific components.

CAUTION: Dell recommends that you charge the battery regularly for optimal power consumption. If your battery charge is completely depleted, connect the power adapter, turn on your computer, and then restart your computer to reduce the power consumption.

Display

The following table lists the display specifications of your Precision 7780.

Table 19. Display specifications

Description		Option one	Option two
Display type		17.3-inch Full High Definition (FHD)	17.3-inch Ultra High Definition (UHD)
Touch optio	ns	No	No
Display-pane	el technology	Wide-viewing angle (WVA)	Wide-viewing angle (WVA), WLED
Display-pane	el dimensions (active area):		
	Height	214.81 mm (8.46 in.)	214.81 mm (8.46 in.)
Width		381.89 mm (15.04 in.)	381.89 mm (15.04 in.)
Diagonal		438.16 mm (17.30 in.)	438.16 mm (17.30 in.)
Display-panel native resolution		1920 x 1080	3840 x 2160
Luminance (typical)		500 nits	500 nits
Megapixels		2.07	8.29

Table 19. Display specifications (continued)

Description	Option one	Option two
Color gamut	99% DCIP3 typical	99% DCIP3 typical
Pixels Per Inch (PPI)	127	255
Contrast ratio (min.)	1000:1 (typical)800:1 (minimum)	1200:1 (typical)1000:1 (minimum)
Response time (max.)	35 ms	35 ms
Refresh rate	60 Hz	120 Hz
Horizontal view angle	+/- 80 degrees (minimum)	+/- 80 degrees (minimum)
Vertical view angle	+/- 80 degrees (minimum)	+/- 80 degrees (minimum)
Pixel pitch	0.198 mm x 0.198 mm	0.099 mm x 0.099 mm
Power consumption (maximum)	9 W	10.3 W
Anti-glare vs glossy finish	Anti-glare Anti-glare	

Fingerprint reader

The following table lists the fingerprint-reader specifications of your Precision 7780.

Table 20. Fingerprint reader specifications

Description	Values
Fingerprint-reader sensor technology	Capacitive
Fingerprint-reader sensor resolution	500 DPI
Fingerprint-reader sensor pixel size	108 x 88 pixel

Sensor

The following table lists the sensor of your Precision 7780.

Table 21. Sensor

Sensor support
Ambient Light Sensor
Windows Auto Brightness
Accelerometer
Adaptive Thermal Performance (Lap vs. Desk mode) requires Accelerometer i NOTE: This is for thermal only.
Hall Effect Sensor
Sensor Hub
Proximity for SAR compliance (for the WWAN module) Near Field Proximity Sensor

GPU—Integrated

The following table lists the specifications of the integrated Graphics Processing Unit (GPU) supported by your Precision 7780.

Table 22. GPU—Integrated

Controller	Memory size	Processor	
Intel UHD Graphics	Shared system memory	Intel 13 th Generation Intel Core i5/i7/i9	

Multiple display support matrix

The following table lists the multiple display support matrix for your Precision 7780.

Table 23. Multiple display support matrix

Graphics Card		Supported external displays with computer internal display on	Supported external displays with computer internal display off
Intel UHD Graphics	Integrated	3	4

GPU—Discrete

The following table lists the specifications of the discrete graphics processing unit (GPU) supported by your Precision 7780.

Table 24. GPU—Discrete

Controller	Memory size	Memory type
NVIDIA RTX A1000 laptop	6 GB	GDDR6
NVIDIA RTX 2000 Ada generation laptop	8 GB	GDDR6
NVIDIA RTX 3500 Ada generation laptop	12 GB	GDDR6
NVIDIA RTX 4000 Ada generation laptop	12 GB	GDDR6
NVIDIA RTX 5000 Ada generation laptop	16 GB	GDDR6
NVIDIA GeForce RTX 4090 laptop	16 GB	GDDR6

Multiple display support matrix

The following table lists the multiple display support matrix for your Precision 7780.

Table 25. Multiple display support matrix

Graphics Card	Direct Graphics Controller Direct Output Mode	Supported external displays with computer internal display on	Supported external displays with computer internal display off
NVIDIA RTX A1000 laptop	MS HybridDirect Output ModeDiscrete Mode	443	443
NVIDIA RTX 2000 Ada Generation laptop	MS Hybrid	• 4	• 4

Table 25. Multiple display support matrix (continued)

Graphics Card	Direct Graphics Controller Direct Output Mode	Supported external displays with computer internal display on	Supported external displays with computer internal display off
	Direct Output ModeDiscrete Mode	• 4 • 3	• 4 • 3
NVIDIA RTX 3500 Ada Generation laptop	MS HybridDirect Output ModeDiscrete Mode	443	443
NVIDIA RTX 4000 Ada Generation laptop	MS HybridDirect Output ModeDiscrete Mode	443	443
NVIDIA RTX 5000 Ada Generation laptop	MS HybridDirect Output ModeDiscrete Mode	443	443
NVIDIA GeForce RTX 4090 laptop	MS HybridDirect Output ModeDiscrete Mode	443	443

Hardware security

The following table lists the hardware security of your Precision 7780.

Table 26. Hardware security

Hardware security
Trusted Platform Module (TPM) 2.0 discrete
FIPS 140-2 certification for TPM
TCG Certificatication for TPM (Trusted Computing Group)
Contacted Smart Card and Control Vault 3
Contactless Smart Card, NFC, and ControlVault 3
SED SSD NVMe, SSD and HDD (Opal and non-Opal) per SDL
Finger Print Reader in Power Button tied to Control vault 3
SED (Opal 2.0 only - PCle Interface)
Chassis Intrusion Detection
Battery Removal Detection
RPMC SPI flash
SPI Flash Tamper Detection / Prevention Shunt Circuit

Smart-card reader

Contactless smart-card reader

This section lists the contactless smart-card reader specifications of your Precision 7780.

Table 27. Contactless smart-card reader specifications

Title	Description	Dell ControlVault 3 Contactless Smart-card reader with NFC
Felica Card Support	Reader and software capable of supporting Felica contactless cards	Yes
Prox (Proximity) (125 kHz) Card support	Reader and software capable of supporting Prox/Proximity/125 kHz contactless cards	No
ISO 14443 Type A Card Support	Reader and software capable of supporting ISO 14443 Type A contactless cards	Yes
ISO 14443 Type B Card Support	Reader and software capable of supporting ISO 14443 Type B contactless cards	Yes
ISO/IEC 21481	Reader and software capable of supporting ISO/IEC 21481 compliant contactless cards and tokens	Yes
ISO/IEC 18092	Reader and software capable of supporting ISO/IEC 21481 compliant contactless cards and tokens	Yes
ISO 15693 Card Support	Reader and software capable of supporting ISO15693 contactless cards	Yes
NFC Tag Support	Supports reading and processing of NFC compliant tag information	Yes
NFC Reader Mode	Support for NFC Forum Defined Reader mode	Yes
NFC Writer Mode	Support for NFC Forum Defined Writer mode	Yes
NFC Peer-to-Peer Mode	Support for NFC Forum Defined Peer to Peer mode	Yes
NFC Proximity OS Interface	Enumerates NFP (Near Field Proximity) device for OS to utilize	Yes
PC/SC OS interface	Personal Computer/Smart-Card specification for integration of hardware readers into personal computer environments	Yes
CCID driver compliance	Common driver support for Integrated Circuit Card Interface Device for OS level drivers	Yes
Dell ControlVault support	Device connects to Dell ControlVault for usage and processing	Yes

i NOTE: 125 Khz proximity cards are not supported.

Table 28. Supported cards

Manufacturer	Card	Supported
HID	jCOP readertest3 A card (14443a)	Yes
	1430 1L	
	DESFire D8H	
	iClass (Legacy)	
	iClass SEOS	
NXP/Mifare	Mifare DESFire 8K White PVC Cards	Yes
	Mifare Classic 1K White PVC Cards	
	NXP Mifare Classic S50 ISO Card	
G&D	idOnDemand - SCE3.2 144K	Yes
	SCE6.0 FIPS 80K Dual+ 1 K Mifare	
	SCE6.0 nonFIPS 80K Dual+ 1 K Mifare	
	SCE6.0 FIPS 144K Dual + 1K Mifare	
	SCE6.0 nonFIPS 144K Dual + 1 K Mifare	
	SCE7.0 FIPS 144K	
Oberthur	idOnDemand - OCS5.2 80K	Yes
	ID-One Cosmo 64 RSA D V5.4 T=0 card	
	ID-One Cosmo 128K V5.5 card	
Gemalto	TOP DL GX4 144K card	Yes
Sony	Felica RC-S962	Yes
	Felica RC-S966	Yes
PIVKey	C910 PKI	Yes
IDENTIV	PIV programmed cards	Yes

Contacted smart-card reader

The following table lists the contacted smart-card reader specifications of your Precision 7780.

Table 29. Contacted smart-card reader specifications

Title	Description	Dell ControlVault 3 Smart-card reader
ISO 7816 -3 Class A Card Support	Reader capable of reading 5 V powered smart-card	Yes
ISO 7816 -3 Class B Card Support	Reader capable of reading 3 V powered smart-card	Yes
ISO 7816 -3 Class C Card support	Reader capable of reading 1.8 V powered smart-card	Yes
T=0 support	Cards support character level transmission	Yes
T=1 support	Cards support block level transmission	Yes

Table 29. Contacted smart-card reader specifications (continued)

Title	Description	Dell ControlVault 3 Smart-card reader
EMVCo Compliant	Compliant with EMVCo (for electronic payment standards) smart-card standards as posted to www.emvco.com	Yes
EMVCo Certified	Formally certified based on EMVCO smart-card standards	Yes
PC/SC OS interface	Personal Computer/Smart-Card specification for integration of hardware readers into personal computer environments	Yes
CCID driver compliance	Common driver support for Integrated Circuit Card Interface Device for OS level drivers.	Yes
Dell ControlVault support	Device connects to Dell ControlVault for usage and processing	Yes

Operating and storage environment

This table lists the operating and storage specifications of your Precision 7780.

Airborne contaminant level: G1 as defined by ISA-S71.04-1985

Table 30. Computer environment

Description	Operating	Storage
Temperature range	0°C to 35°C (32°F to 95°F)	-40°C to 65°C (-40°F to 149°F)
Relative humidity (maximum)	10% to 90% (non-condensing)	0% to 95% (non-condensing)
Vibration (maximum)*	0.66 GRMS	1.30 GRMS
Shock (maximum)	110 G [†]	160 G [†]
Altitude range	-15.2 m to 3,048 m (-49.8 ft to 10,000 ft)	-15.2 m to 10,668 m (-49.8 ft to 35,000 ft)

CAUTION: Operating and storage temperature ranges may differ among components, so operating or storing the device outside these ranges may impact the performance of specific components.

 $[\]ensuremath{^{*}}$ Measured using a random vibration spectrum that simulates user environment.

[†] Measured using a 2 ms half-sine pulse.

Engineering specifications

Ethernet

Intel Ethernet Connection i219-LM

The following table lists the i219-LM specifications.

Table 31. Intel Ethernet Connection i219-LM specifications

Feature	Values
External connector type	RJ45
Data rate	10/100/1000 Mbps
Controller Details	
Controller bus architecture	PCI Express base specification revision 1.1
Integrated memory	Yes
Data transfer mode	Yes (Bus-Master DMA)
Power consumption (Full operation per data rate connection speed)	542 mW (Max)
Power consumption (Standby operation)	76 mW (Max)
IEEE standards compliance	802.3
Hardware certifications	N/A
Boot ROM support	EEPROM (Located in SPI)
Network Transfer Mode	
Network transfer rate	10 Mb (full/half-duplex)
10BASE-T (full-duplex) 20 Mbps	100 Mb (full/half-duplex)
100BASE-TX (half-duplex) 100 Mbps	1000 Mb (full-duplex)
Environmental	
Operating temperature range	0°C-85°C (32°F-185°F)
Operating humidity	20% to 80% (non condensing)
Operating system driver Support	Windows (x64)UbuntuNeokylin
Manageability	Wakeup On LANPXE 2.1
Management capabilities alerting	Optional Intel Standard Manageability (must be made at time of purchase).

This term does not connote an actual operating speed of 1 Gb/sec. For high-speed transmission, connection to a Gigabit Ethernet server and network infrastructure is required.

Wireless module

Intel AX211, 2x2 MIMO, 2400 Mbps, 2.4/5/6 GHz, Wi-Fi 6E (WiFi 802.11ax), Bluetooth 5.3

The following table lists the Intel AX211 specifications.

NOTE: Wi-Fi 6 is supported in regions where Wi-Fi 6E is unavailable.

Table 32. Intel AX211 specifications

CNVio
IEEE 802.11a/b/g/n/ac/ax, 160 MHz channel use, MU-MIMO, new 6 GHz band
Wi-Fi CERTIFIED 6, Wi-Fi CERTIFIED a/b/g/n/ac,WMM, WMM-Power Save, WPA2, WPA3, WPS, PMF,Wi-Fi Direct, Wi-Fi Agile Multiband i NOTE: Other names and brands may be claimed as the property of others.
2.4 GHz5 GHz6 GHz
 2.4 GHz 40M: Up to 574 Mbps 5/6 GHz 80M: Up to 1.2 Gbps 5/6 GHz 160M: Up to 2.4 Gbps
Optimized power modes (sleep states) reduce power consumption during periods of inactivity
WPA2 Personal and EnterpriseWPA3
 802.1X EAP-TLS EAP-TTLS/MSCHAPv2 PEAPv0 -MSCHAPv2 (EAP-SIM, EAP-AKA, EAP-AKA)
 64-bit and 128-bit WEP TKIP 128-bit AES-CCMP 256-bit AES-GCMP
ULC-ULCB (IEC60950-1)
Support for Intel AMT
FIPS 140-2 FISMA
Intel PRO/Set wireless software v22 and later
Supported
Supported
Support seamless roaming between access points
Supported

Table 32. Intel AX211 specifications (continued)

Wireless display	Native Miracast support by Windows
Wireless PAN standard	Dual Mode Bluetooth 5.3BLE
Bluetooth data rates	Up to 3 Mbps
Bluetooth operating frequency bands	2.4 GHz
Bluetooth profiles supported	Support for Microsoft Inbox Bluetooth profiles in Windows
Bluetooth data encryption	128-bit encryption
Bluetooth output power	Power class 1
Operating temperature	0°C to + 50°C (Full performance at shield temperatures up to 80°C)
Storage temperature	-40°C to +70°C
Humidity	Up to 90% RH non-condensing (at temperatures of 25°C to 35°C)

WWAN module

Qualcomm Snapdragon X55 Global 5G Modem

The following table lists the Qualcomm Snapdragon X55 Global 5G Modem specifications.

Table 33. Qualcomm Snapdragon X55 specifications

Form factor	M.2 3042 Key.B single side
Host interface	PCIe Gen3
Network standard	 NR FR1(Sub6) FDD/TDD LTE FDD/TDD WCDMA/HSPA+ GPS/GLONASS/Beidou/Galileo
Transfer rate	Up to 3 Gbps DL/250 Mbps UL (3GPP Release15 NR/LTE CAT20)
Operating frequency bands	 NR (1,2,3,5,7,8,12,20,28,38,41,66,71,77,78,79) LTE(1, 2, 3, 4, 5, 7, 8, 12, 13, 14, 17, 18, 19, 20, 25, 26, 28, 29, 30, 32, 34, 38, 39, 40, 41, 42, 46, 48, 66) HSPA+ (1,2,4,5,6,8,9,19)
Power supply	DC 3.13 V to 3.63 V, Typical 3.3 V
SIM card	Supported through external SIM slot
eSIM with Dual SIM (DSSA)	Supported i NOTE: The availability of eSIM functionality embedded on the module is dependent on the region and carrier requirements.
Antenna diversity	Supported
Radio On/Off	Supported
Wake on wireless	Not supported
Normal operating temperature	-30°C to + 70°C

Table 33. Qualcomm Snapdragon X55 specifications (continued)

Extended operating temperature	-40°C to +85°C
Antenna connector	WWAN ANTO X 1
	WWAN ANT1 X 1WWAN ANT2 X 1WWAN ANT3 X 1

GPU—Integrated

Intel UHD Graphics

The following table lists the Intel UHD Graphics specifications.

Table 34. Intel UHD Graphics specifications

Bus type	Integrated graphics (i) NOTE: Intel UHD Graphics uses the computers memory as video memory.
Memory type	Unified Memory Architecture (UMA)
Memory interface	Not applicable
Processor graphics	i5/i7/i9
Estimated maximum power consumption (TDP)	15 W-25 W, in the CPU power
Maximum vertical refresh rate	 HDMI 2.0a: 4096 x 2160 @ 60 Hz, 24 bpp Max Digital: 4096 x 2304 @ 60 Hz, 24 bpp
Multiple display support	Up to four displays using DisplayPort Multi-Streaming Technology (MST)

GPU—Discrete

NVIDIA RTX A1000 laptop, 6 GB, GDDR6

The following table lists the NVIDIA RTX A1000 laptop specifications.

Table 35. NVIDIA RTX A1000 laptop specifications

Feature	Values
GPU	NVIDIA RTX A1000 laptop
CUDA cores	2560
Memory bandwidth	168 GB/s
Memory type	GDDR6
Memory size	6 GB
Memory interface	96-bit
TGP	80 W
GPU base clock	1507 MHz

Table 35. NVIDIA RTX A1000 laptop specifications (continued)

Feature	Values
GPU boost clock	1822 MHz
Vram clock	7001 MHz
PCle	Gen4 x 8
Features	Dynamic boost
Maximum Display Resolution	8K @60 Hz
Number of Display Supported	Up to four displays

NVIDIA RTX 2000 ADA Generation laptop, 8 GB, GDDR6

The following table lists the NVIDIA RTX 2000 ADA Generation laptop specifications.

Table 36. NVIDIA RTX 2000 ADA Generation laptop specifications

Feature	Values
GPU	NVIDIA RTX 2000 ADA Generation laptop
CUDA cores	3072
Memory bandwidth	256 GB/s
Memory type	GDDR6
Memory size	8 GB
Memory interface	128-bit
TGP	115 W
GPU base clock	2295 MHz
GPU boost clock	2355 MHz
Vram clock	8001 MHz
PCle	Gen4 x 8
Features	Dynamic boost Advanced Optimus
Maximum display resolution	8K @60 Hz
Number of displays supported	Up to four displays

NVIDIA RTX 3500 ADA Generation laptop, 12 GB, GDDR6

The following table lists the NVIDIA RTX 3500 ADA Generation laptop specifications.

Table 37. NVIDIA RTX 3500 ADA Generation laptop specifications

Feature	Values
GPU	NVIDIA RTX 3500 ADA Generation laptop
CUDA cores	5120
Memory bandwidth	432 GB/s
Memory type	GDDR6
Memory size	12 GB

Table 37. NVIDIA RTX 3500 ADA Generation laptop specifications (continued)

Feature	Values
Memory interface	192-bit
TGP	115 W
GPU base clock	1725 MHz
GPU boost clock	2250 MHz
Vram clock	9001 MHz
PCle	Gen4 x 8
Features	Dynamic boost
Maximum display resolution	8K @60 Hz
Number of displays supported	Up to four displays

NVIDIA RTX 4000 ADA Generation laptop, 12 GB, GDDR6

The following table lists the NVIDIA RTX 4000 ADA Generation laptop specifications.

Table 38. NVIDIA RTX 4000 ADA Generation laptop specifications

Feature	Values
GPU	NVIDIA RTX 4000 ADA Generation laptop
CUDA cores	7424
Memory bandwidth	432 GB/s
Memory type	GDDR6
Memory size	12 GB
Memory interface	192-bit
TGP	115 W
GPU base clock	1530 MHz
GPU boost clock	2115 MHz
Vram clock	9001 MHz
PCle	Gen4 x 8
Features	Dynamic boost
Maximum display resolution	8K @60 Hz
Number of displays supported	Up to four displays

NVIDIA RTX 5000 ADA Generation laptop, 16 GB, GDDR6

The following table lists the NVIDIA RTX 5000 ADA Generation laptop specifications.

Table 39. NVIDIA RTX 5000 ADA Generation laptop specifications

Feature	Values
GPU	NVIDIA RTX 5000 ADA Generation laptop
CUDA cores	9728
Memory bandwidth	576 GB/s

Table 39. NVIDIA RTX 5000 ADA Generation laptop specifications (continued)

Feature	Values
Memory type	GDDR6
Memory size	16 GB
Memory interface	256-bit
TGP	115 W
GPU base clock	1425 MHz
GPU boost clock	2115 MHz
Vram clock	9001 MHz
PCle	Gen4 x 8
Features	Dynamic boost
Maximum display resolution	8K @60 Hz
Number of displays supported	Up to four displays

NVIDIA GeForce RTX 4090 laptop

The following table provides the NVIDIA GeForce RTX 4090 laptop specifications of your Precision 7780.

Table 40. NVIDIA GeForce RTX 4090 laptop specifications

Feature	Values
GPU	NVIDIA GeForce RTX 4090 laptop
CUDA cores	9728
Memory bandwidth	576 GB/s
Memory type	GDDR6
Memory size	16 GB
Memory interface	256-bit
TGP	115 W
GPU base clock	1425 MHz
GPU boost clock	1815 MHz
Vram clock	9001 MHz
PCle	Gen4 x 8
Features	Dynamic boost
Maximum display resolution	8K @60 Hz
Number of displays supported	Up to four displays

Video port and resolution matrix

The following table lists the Video port and resolution matrix of your Precision 7780.

Table 41. Video port and resolution matrix

Port type	DP++/HDCP 2.3 port (UMA and Discrete Graphics) DP with DSC enabled	HDMI-OUT port— HDMI 2.0 (UMA Graphics)	HDMI-OUT port— HDMI 2.1 (Discrete Graphics)
Maximum resolution —single display	7680 x 4320 @ 60 Hz	3840 x 2160 @ 60 Hz	7680 x 4320 @ 60 Hz
Maximum resolution —dual MST	4096 x 2304 @ 60 Hz + 4096 x 2304 @ 60 Hz	Not applicable	Not applicable
Maximum resolution —triple MST	4096 x 2304 @ 60 Hz + 4096 x 2304 @ 60 Hz + 4096 x 2304 @ 60 Hz	Not applicable	Not applicable

Storage

M.2 2230, 256 GB, PCIe NVMe Gen4 x4, Class 35 SSD

The following table lists the M.2 2230, 256 GB SSD specifications.

Table 42. 256 GB SSD specifications

Capacity	256 GB	
Height (approximate)	3.5 mm (0.17 in.)	
Width (approximate)	22.00 mm (0.87 in.)	
Depth (approximate)	30.00 mm (1.18 in.)	
Interface type	PCle Gen4	
Speed (maximum)	64 Gb/s (up to 4 lanes)	
MTTF	1.4M hours	
Logical blocks	500,118,192	
Power source		
Power consumption (reference only)	Idle: 5 mW (PS4) Active: 4 W	
Environmental operating conditions (non-condensing)		
Temperature range	0°C to 70°C	
Relative humidity range	10% to 90%	
Op shock	1500G	
Environmental non-operating conditions (non-condensing)		
Temperature range	-40°C to 70°C	
Relative humidity range	5% to 95%	

M.2 2280, 512 GB, PCIe NVMe Gen4 x4, Class 40 SSD

The following table lists the M.2 2280, 512 GB SSD specifications.

Table 43. 512 GB SSD specifications

0	F40 OD	
Capacity	512 GB	
Height (approximate)	2.38 mm (0.17 in.)	
Width (approximate)	22.00 mm (0.87 in.)	
Depth (approximate)	80.00 mm (3.15 in.)	
Interface type	PCle Gen4	
Speed (maximum)	64 Gb/s (up to 4 lanes)	
MTBF	1.4M hours	
Logical blocks	1,000,215,216	
Power source		
Power consumption (reference only)	• Idle: 5 mW (PS4 - L1.2)	
	Active: 5 W	
Environmental operating conditions (non-condensing)		
Temperature range	0°C to 70°C	
Relative humidity range	10% to 90%	
Op shock	1500G	
Environmental non-operating conditions (non-condensing)		
Temperature range	-40°C to 70°C	
Relative humidity range	5% to 95%	
	·	

M.2 2280, 1 TB, PCIe NVMe Gen4 x4, Class 40 SSD

The following table lists the M.2 2280, 1 TB SSD specifications.

Table 44. 1 TB SSD specifications

Capacity	1 TB	
Height (approximate)	2.38 mm (0.17 in.)	
Width (approximate)	22.00 mm (0.87 in.)	
Depth (approximate)	80.00 mm (3.15 in.)	
Interface type	PCIe Gen4	
Speed (maximum)	64 Gb/s (up to 4 lanes)	
MTBF	1.4M hours	
Logical blocks	2,000,409,264	
Power source		
Power consumption (reference only)	Idle: 5 mW (PS4 - L1.2)Active: 5 W	
Environmental operating conditions (non-condensing)		
Temperature range	0°C to 70°C	

Table 44. 1 TB SSD specifications (continued)

Relative humidity range	10% to 90%	
Op shock 1500G		
Environmental non-operating conditions (non-condensing)		
Temperature range -40°C to 70°C		
Relative humidity range	5% to 95%	

M.2 2280, 2 TB, PCIe NVMe Gen4 x4, Class 40 SSD

The following table lists the M.2 2280, 2 TB SSD specifications.

Table 45. 2 TB SSD specifications

Capacity	2 TB	
Height (approximate)	2.38 mm (0.09 in.)	
Width (approximate)	22.00 mm (0.87 in.)	
Depth (approximate)	80.00 mm (3.15 in.)	
Interface type	PCle Gen4	
Speed (maximum)	64 Gb/s (up to 4 lanes)	
MTBF	1.4M hours	
Logical blocks	4,000,797,360	
Power source		
Power consumption (reference only)	• Idle: 5 mW (PS4 - L1.2)	
	Active: 5 W	
Environmental operating conditions (non-condensing)		
Temperature range	0°C to 70°C	
Relative humidity range	10% to 90%	
Op shock	1500G	
Environmental non-operating conditions (non-condensing)		
Temperature range	-40°C to 70°C	
Relative humidity range	5% to 95%	

M.2 2280, 4 TB, PCIe NVMe Gen4 x4, Class 40 SSD

The following table lists the M.2 2280, 4 TB SSD specifications.

Table 46. 4 TB SSD specifications

Capacity	4 TB	
Height (approximate)	3.73 mm (0.15 in.)	
Width (approximate)	22 mm (0.87 in.)	
Depth (approximate)	80 mm (3.15 in.)	
Interface type	PCle Gen4	
Speed (maximum)	64 Gb/s (up to 4 lanes)	

Table 46. 4 TB SSD specifications (continued)

MTBF	1.4M hours	
Logical blocks	8,001,573,552	
Power source		
Power consumption (reference only)	Idle: 5 mW (PS4 - L1.2)Active: 5 W	
Environmental operating conditions (non-condensing)		
Temperature range	0°C to 70°C	
Relative humidity range	10% to 90%	
Op shock	1500G	
Environmental non-operating conditions (non-condensing)		
Temperature range	-40°C to 70°C	
Relative humidity range	5% to 95%	

M.2 2280, 512 GB, PCIe NVMe Gen4 x4, Opal Self-Encrypting Class 40 Solid-State Drive

The following table lists the M.2 2280, 512 GB SSD, self-encrypting drive specifications.

Table 47. 512 GB SSD, self-encrypting drive specifications

Capacity	512 GB	
Height (approximate)	2.38 mm (0.09 in.)	
Width (approximate)	22.00 mm (0.87 in.)	
Depth (approximate)	80.00 mm (3.15 in.)	
Interface type	PCIe Gen4	
Speed (maximum)	64 Gb/s (up to 4 lanes)	
MTBF	1.4M hours	
Logical blocks	1,000,215,216	
Power source		
Power consumption (reference only)	Idle: 5 mW (PS4 - L12)Active: 5 W	
Environmental operating conditions (non-condensing)		
Temperature range 0°C to 70°C		
Relative humidity range	10% to 90%	
Op shock	1500G	
Environmental non-operating conditions (non-condensing)		
Temperature range	-40°C to 70°C	
Relative humidity range	5% to 95%	

M.2 2280, 1 TB, PCIe NVMe Gen4 x4, Class 40 SSD, self-encrypting drive

The following table lists the M.2 2280, 1 TB SSD, self-encrypting drive specifications

Table 48. 1 TB SSD, self-encrypting drive specifications

Capacity	1 TB	
Height (approximate)	2.38 mm (0.09 in.)	
Width (approximate)	22.00 mm (0.87 in.)	
Depth (approximate)	80.00 mm (3.15 in.)	
Interface type	PCIe Gen4	
Speed (maximum)	64 Gb/s (up to 4 lanes)	
MTBF	1.4M hours	
Logical blocks	2,000,409,264	
Power source		
Power consumption (reference only)	• Idle: 5 mW (PS4 - L12)	
	Active: 5 W	
Environmental operating conditions (non-condensing)		
Temperature range	0°C to 70°C	
Relative humidity range	10% to 90%	
Op shock	1500G	
Environmental non-operating conditions (non-condensing)		
Temperature range	-40°C to 70°C	
Relative humidity range	5% to 95%	

Media-card reader

The following table lists the media-card reader specifications of your Precision 7780.

Table 49. Media-card reader

Media supported (Maximum capacity supported will vary by Flash Media Types)		
Media Supported	mSDXC, mSDHC, mSD	
	Micro Secure Digital (SD) 4.0 UHS-II	
	Micro Secure Digital (SD) 3.0 UHS-I	
Support Specification Versions	ion Versions Micro Secure Digital (SD) 4.0	
Power source		
Max Power Requirements	1.2 A	
Supply Voltage Range	3.3 V	
Power Consumption	nption MS 0.08 mA	
Environmental operating conditions (Non-condensing)		
Operating Temperature Range 0°C to 70°C		

Table 49. Media-card reader (continued)

Relative Humidity Range	N/A	
Environmental non-operating conditions (Non-condensing)		
Operating Temperature Range	N/A	
Relative Humidity Range	N/A	

Power adapter

The following table lists the power adapter specifications of your Precision 7780.

Table 50. Power adapter specifications

Description	Values	
Туре	180 W	240 W
Diameter (connector)	7.40 mm	7.40 mm
Input voltage	90 VAC to 264 VAC	90 VAC to 264 VAC
Input frequency	47 Hz to 63 Hz	47 Hz to 63 Hz
Input current (maximum)	4.2 A	4.2 A
Output current (continuous)	 12 VA/16.5 A 12 VB/18 A Standby mode: 12 VA/1.5 A 12 VB/2.5 A 	 12 VA/16.5 A 12 VB/18 A Standby mode: 12 VA/1.5 A 12 VB/2.5 A
Rated output voltage	• +12 VA • +12 VB	+12 VA+12 VB
BTUs/h (based on PSU max wattage)	888	888
Temperature range		•
Operating	5°C to 45°C (41°F to 113°F)	5°C to 45°C (41°F to 113°F)
Storage	-40°C to 70°C (-40°F to 158°F)	-40°C to 70°C (-40°F to 158°F)
Compliance		•
Erp Lot6 Tier 2 requirement	Yes	Yes
80Plus compliant	Yes	Yes
Energy Star 8.0 compliant	Yes	Yes
GS mark compliant	Yes	Yes
NCTC Anti Power Surge certification	Yes	Yes
NCTC Anti Lightning Strike certification	Yes	Yes

Accessories

The following table lists the supported accessories on your Precision 7780.

Table 51. Accessories

Accessories

Dell Collaboration Keyboard - KB900

Dell Collaboration Keyboard and Mouse - KM900

Dell Rechargeable Multi-Device Mouse - MS900

Dell 7-in-1 USB-C Multiport Adapter - DA310

Dell EcoLoop Pro Briefcase - CC5623

Dell Portable Monitor - C1422H

Dell UltraSharp 27 4K USB-C HUB Monitor - U2723QE

Dell UltraSharp 32 6K USB-C HUB Monitor - U3224KB

Dell UltraSharp 32 HDR PremierColor Monitor - UP3221Q

Dell UltraSharp 38 Curved USB-C HUB Monitor - U3824DW

USB-C to DisplayPort 1.4 Adapter - CDP2DP14B

3Dconnexion SpaceMouse Enterprise - 3DX-700056

3Dconnexion SpaceMouse Pro Wireless - 3DX-700075

Wacom Cintig Pro 24 Creative Pen Display Touch - DTH-2420

Security

Software security

The following table lists the software security details of your Precision 7780.

Table 52. Software security

Security options

Dell Client Command Suite

Optional Dell Data Security and Management Software

Dell BIOS Verification

Optional Dell Endpoint Security and Management Software

VMware Carbon Black Endpoint Standard

VMware Carbon Black Endpoint Standard + Secureworks Threat Detection and Response

Dell Encryption Enterprise

Dell Encryption Personal

Carbonite

VMware Workspace ONE

Absolute Endpoint Visibility and Control

Netskope

Table 52. Software security (continued)

Security options	
Dell Supply Chain Defense	

Fingerprint reader

The following table lists the fingerprint reader specifications of your Precision 7780.

Table 53. Fingerprint reader specifications

Category	Goodix—GF5288WNC	
Sensor technology	Capacitive sensing	
Sensor resolution	500 dpi	
Sensor size	5.48 mm x 4.47 mm	
Sensor pixel size	108 x 88 pixels	
Dell ControlVault support	No	
Dell ControlVault 3.0 support	No	
Anti-spoofing	Yes	
Template storage	In-sensor storage	
Match on chip	Yes	
FIPS 201 certified	No	

Dell ControlVault 3.0

The following table lists the Dell ControlVault 3.0 specifications of your Precision 7780.

Table 54. Dell ControlVault 3.0 specifications

Title	Description	Dell ControlVault 3.0
CPU technology	N/A	1 GHz ARM Cortex A7
RAM	N/A	1 MB
ROM	N/A	16 MB
TPM included	TPM enumeration included within ControlVault	No
Host Interface	N/A	USB 2.0
Fingerprint processing	Fingerprint processing occurs within secure boundary of ControlVault	Yes
Windows WBF support	Support for Windows biometric framework when Fingerprint reader is attached	No
FIPS 140-2 level 3 complaint	Device complaint with FIPS 140-2 level 3 requirements	Yes
FIPS 140-2 level 3 certified	Device certified with FIPS 140-2 level 3 requirements	Yes

Trusted Platform Module

The following table lists the Trusted Platform Module (TPM) of your Precision 7780.

Table 55. Trusted Platform Module (TPM)

TPM: ST/ST33 HTPH2X32AHD8
SPI interface
TPM 2.0
FIPs 140-2 certificate

System management features

Dell commercial systems come with a number of systems management options that are include by default for In-Band management with our Dell Client Command Suite. In-Band management meaning that the Operating System is functional and the device is connected to a network so that it can be managed. The Dell Client Command Suite of tools can be leveraged individually or with a systems management console like SCCM, LANDESK, KACE, etc.

We also offer Out-of-Band management as an option. Out-of-band management is when the system does not have a functional operating system or is turned off and you still want to be able to manage the system in that state.

Dell Client Command Suite for In-Band systems management

Dell Client Command Suite is a free toolkit available for download, for all Latitude Rugged tablets at dell.com/support, that automates and streamlines systems management tasks, saving time, money, and resources. It consists of the following modules that can be used independently, or with a variety of systems management consoles such as SCCM.

Dell Client Command Suite's integration with VMware Workspace ONE Powered by AirWatch, now allows customers to manage their Dell client hardware from the cloud, using a single Workspace ONE console.

Dell Command | Deploy enables easy operating system (OS) deployment across all major OS deployment methodologies and provides numerous system-specific drivers that have been extracted and reduced to an OS-consumable state.

Dell Command I Configure is a graphical user interface (GUI) admin tool for configuring and deploying hardware settings in a pre-OS or post-OS environment, and it operates seamlessly with SCCM and Airwatch and can be self-integrated into LANDesk and KACE. Simply, this is all about the BIOS. Command I Configure allows you to remotely automate and configure over 150+BIOS settings for a personalized user experience.

Dell Command I PowerShell Provider can do the same things as Command I Configure, but with a different method. PowerShell is a scripting language that allows customers to create a customized and dynamic configuration process.

Dell Command I Monitor is a Windows Management Instrumentation (WMI) agent that provides IT admins with an extensive inventory of the hardware and health-state data. Admins can also configure hardware remotely by using command line and scripting.

Dell Command | Update (end-user tool) is factory-installed and allows admins to individually manage and automatically present and install Dell updates to the BIOS, drivers, and software. Command I Update eliminates the time-consuming hunting and pecking process of update installation.

Dell Command I Update Catalog provides searchable metadata that allows the management console to retrieve the latest system-specific updates (driver, firmware or BIOS). The updates are then delivered seamlessly to end-users using the customer's systems management infrastructure that is consuming the catalog (like SCCM).

Dell Command | vPro Out of Band console extends hardware management to systems that are offline or have an unreachable OS (Dell exclusive features).

Dell Command | Integration Suite for System Center - This suite integrates all the key components of the Client Command Suite into Microsoft System Center Configuration Manager 2012 and Current Branch versions.

Out of Band Systems Management

Intel Standard Manageability option **must be configured in our factory at the time of purchase, as it is NOT field upgradable.** It offers out-of-band management and DASH compliance (https://registry.dmtf.org/registry/results/field_initiative_name%3A%22DASH%201.0%22).

Color, material, and finish

This section details the color, material, and finishes (CMF) specifications of your Precision 7780.




Figure 1. Non-WWAN




Figure 2. WWAN

Table 56. CMF specifications

A Cover (Top)	 Material: Aluminum Color: Anodized Titan Gray, beadblast Finish: 11+/-3 GU
B Cover (Touch)	 Material: Plastic Color: Apollo Dull WUVM Finish: 5.5+/-1.5 GU
B Cover (Non-Touch)	 Material: Plastic Color: Apollo Dull WUVM Finish: 10+/-2 GU
C Cover (Palmrest)	 Material: Plastic (Dell standard black, Resin) Color: Apollo velvet WPUST Finish: 5+/-1.5 GU
D Cover (Bottom)	 Material: Aluminum Color: Anodized Titan Gray, beadblast Finish: MT11005 5+/-1 GU
D Cover (with SSD door)	 Material: Aluminum Color: Anodized Titan Gray, beadblast Finish: 11+/-3 GU

Keyboard shortcuts of Precision 7780

NOTE: Keyboard characters may differ depending on the keyboard language configuration. Keys that are used for shortcuts remain the same across all language configurations.

Some keys on your keyboard have two symbols on them. These keys can be used to type alternate characters or to perform secondary functions. The symbol that is shown on the lower part of the key refers to the character that is typed out when the key is pressed. If you press shift and the key, the symbol that is shown on the upper part of the key is typed out. For example, if you press **2**, **2** is typed out; if you press **Shift** + **2**, **@** is typed out.

The keys F1-F12 at the top row of the keyboard are function keys for multi-media control, as indicated by the icon at the bottom of the key. Press the function key to invoke the task represented by the icon. For example, pressing F1 mutes the audio (refer to the table below).

However, if the function keys F1-F12 are needed for specific software applications, multi-media functionality can be disabled by pressing \mathbf{Fn} + \mathbf{Esc} . Subsequently, multi-media control can be invoked by pressing \mathbf{Fn} and the respective function key. For example, mute audio by pressing \mathbf{Fn} + $\mathbf{F1}$.

NOTE: You can also define the primary behavior of the function keys (F1–F12) by changing **Function Key Behavior** in BIOS setup program.

Table 57. List of keyboard shortcuts

Function key	Primary behavior
F1	Mute audio
F2	Decrease volume
F3	Increase volume
F4	Microphone mute
F5	Click keyboard backlight. NOTE: Toggle to cycle the keyboard backlight status through off, low-backlight, and high-backlight
F6	Decrease brightness
F7	Increase brightness
F8	Switch to external display Search
F10	Print screen
F11	Home
F12	End

The Fn key is also used with selected keys on the keyboard to invoke other secondary functions.

Table 58. Secondary behavior

Function key	Secondary behavior
Fn + F1	Operating system and application specific F1 behavior
Fn + F2	Operating system and application specific F2 behavior
Fn + F3	Operating system and application specific F3 behavior
Fn + F4	Operating system and application specific F4 behavior
Fn + F5	Operating system and application specific F5 behavior
Fn + F6	Operating system and application specific F6 behavior

Table 58. Secondary behavior (continued)

Function key	Secondary behavior
Fn + F7	Operating system and application specific F7 behavior
Fn + F8	Operating system and application specific F8 behavior
Fn + F9	Operating system and application specific F9 behavior
Fn + F10	Operating system and application specific F10 behavior
Fn + F11	Operating system and application specific F11 behavior
Fn + F12	Operating system and application specific F12 behavior
Fn + Right Ctrl	Open application menu
Fn + Esc	Toggle Fn-key lock
Fn + PgUp (Cursor up)	Page up
Fn + PgDn (Cursor down)	Page down

Getting help and contacting Dell

Self-help resources

You can get information and help on Dell products and services using these self-help resources:

Table 59. Self-help resources

Self-help resources	Resource location
Information about Dell products and services	www.dell.com
Tips	*
Contact Support	In Windows search, type Contact Support, and press Enter.
Online help for operating system	www.dell.com/support/windows
	www.dell.com/support/linux
Access top solutions, diagnostics, drivers and downloads, and learn more about your computer through videos, manuals and documents.	Your Dell computer is uniquely identified by a Service Tag or Express Service Code. To view relevant support resources for your Dell computer, enter the Service Tag or Express Service Code at www.dell.com/support.
	For more information on how to find the Service Tag for your computer, see Locate the Service Tag on your computer.
Dell knowledge base articles for a variety of computer concerns	 Go to www.dell.com/support. On the menu bar at the top of the Support page, select Support > Knowledge Base. In the Search field on the Knowledge Base page, type the keyword, topic, or model number, and then click or tap the search icon to view the related articles.

Contacting Dell

To contact Dell for sales, technical support, or customer service issues, see www.dell.com/contactdell.

- i NOTE: Availability varies by country/region and product, and some services may not be available in your country/region.
- NOTE: If you do not have an active Internet connection, you can find contact information about your purchase invoice, packing slip, bill, or Dell product catalog.